UNITED STATES SECURITIES AND EXCHANGE COMMISSION

Washington, D.C. 20549

FORM 8-K

CURRENT REPORT Pursuant to Section 13 or 15(d) of the Securities Exchange Act of 1934

Date of Report (Date of earliest event reported): July 30, 2018

RESTORBIO, INC. (Exact name of registrant as specified in its charter)

Delaware (State or other jurisdiction of incorporation) 001-38359

81-3305277 (I.R.S. Employer Identification No.)

500 Boylston Street, 12th Floor Boston, MA 02116 (Address of principal executive offices, including zip code)

(857) 315-5521 (Registrant's telephone number, including area code)

Not Applicable (Former Name or Former Address, if Changed Since Last Report)

Check the appropriate box below if the Form 8-K filing is intended to simultaneously satisfy the filing obligation of the registrant under any of the following provisions:

_	
	Written communications pursuant to Rule 425 under the Securities Act (17 CFR 230.425)
	Soliciting material pursuant to Rule 14a-12 under the Exchange Act (17 CFR 240.14a-12)
	Pre-commencement communications pursuant to Rule 14d-2(b) under the Exchange Act (17 CFR 240.14d-2(b))
	Pre-commencement communications pursuant to Rule 13e-4(c) under the Exchange Act (17 CFR 240.13e-4(c))
	ate by check mark whether the registrant is an emerging growth company as defined in Rule 405 of the Securities Act of 1933 (§ 230.405 of this ter) or Rule 12b-2 of the Securities Exchange Act of 1934 (§ 240.12b-2 of this chapter).

Emerging growth company $\ oxtimes$

If an emerging growth company, indicate by check mark if the registrant has elected not to use the extended transition period for complying with any new or revised financial accounting standards provided pursuant to Section 13(a) of the Exchange Act. \Box

Item 7.01. Regulation FD Disclosure.

resTORbio, Inc. (the "Company") from time to time presents and/or distributes to the investment community at various industry and other conferences slide presentations to provide updates and summaries of its business. A copy of its current corporate slide presentation (the "Presentation") is attached to this Current Report on Form 8-K as Exhibit 99.1. The Company undertakes no obligation to update, supplement or amend the materials attached hereto as Exhibit 99.1

The information in Item 7.01 of this Form 8-K, including Exhibit 99.1 attached hereto, shall not be deemed "filed" for purposes of Section 18 of the Securities Exchange Act of 1934, as amended (the "Exchange Act") or otherwise subject to the liabilities of that section, nor shall it be deemed incorporated by reference in any filing under the Securities Act of 1933, as amended, or the Exchange Act, except as expressly set forth by specific reference in such a filing.

Item 9.01. Financial Statements and Exhibits.

(d) Exhibits

Exhibit

<u>Description</u>

99.1 Corporate slide presentation of resTORbio, Inc., dated July 30, 2018.

* * *

SIGNATURES

Pursuant to the requirements of the Securities Exchange Act of 1934, the registrant has duly caused this report to be signed on its behalf by the undersigned hereunto duly authorized.

resTORbio, Inc.

Date: July 30, 2018

By: /s/ Chen Schor Chen Schor President and Chief Executive Officer



Forward-looking statements

This presentation may contain "forward-looking statements" within the meaning of the Private Securities Litigation Reform Act of 1995, including, but not limited to, statements regarding the safety, efficacy and regulatory and clinical progress of our product candidates, including RTB101 alone and in combination with everolimus. All such forward-looking statements are based on management's current expectations of future events and are subject to a number of risks and uncertainties that could cause actual results to differ materially and adversely from those set forth in or implied by such forward-looking statements. The use of words such as "may," "might," "will," "should," "expect," "plane," "anticipate," "believe," "estimate," "project," "intend," "future," "potential," or "continue," and other similar expressions are intended to identify forward-looking statements. Forward-looking statements. Forward-looking statements are neither historical facts nor assurances of future performance. Instead, they are based on our current beliefs, expectations and assumptions regarding the future of our business, future plans and strategies, our clinical results and other future conditions. All statements other than statements of historical facts contained in this presentation, including statements regarding future results of operations and financial position, business strategy, current and prospective product candidates, planned clinical trials and preclinical activities, including the initiation, timing, progress and results of our preclinical studies and our research and development programs, product approvals, research and development costs, current and prospective collaborations, timing and likelihood of success, including our ability to advance RTB101 alone and in combination with everolimus into, and successfully complete, clinical studies, and the timing or likelihood of regulatory filings and approvals, expectations regarding market acceptance and size, plans for launch and commercialization, plans and objectives o

These statements are also subject to a number of material risks and uncertainties that are discussed in the section entitled "Risk Factors" in resTORbio's annual report on Form 10-K for the fiscal year ended December 31, 2017, as well as discussions of potential risks, uncertainties, and other important factors in resTORbio's subsequent filings with the Securities and Exchange Commission. Any forward-looking statement speaks only as of the date on which it was made. Neither we, nor our affiliates, advisors, or representatives, undertake any obligation to publicly update or revise any forward-looking statement, whether as a result of new information, future events or otherwise, except as required by law.

Certain information contained in this presentation relates to or is based on studies, publications, surveys and other data obtained from third-party sources and the Company's own internal estimates and research. While we believe these third-party sources to be reliable as of the date of this presentation, we have not independently verified, and we make no representation as to the adequacy, fairness, accuracy or completeness of, any information obtained from third-party sources. In addition, all of the market data included in this presentation involves a number of assumptions and limitations, and there can be no guarantee as to the accuracy or reliability of such assumptions. Finally, while we believe our own internal research is reliable, such research has not been verified by any independent source.

The biology of aging is regulated by TORC1

res**T()**Phic

TORC1 is an evolutionarily conserved pathway that regulates aging



Yeas



Worm




Flies

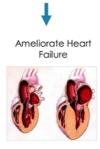



Mice



TORC1 inhibition extended lifespan and healthspan and improved the following aging-related conditions in preclinical studies:







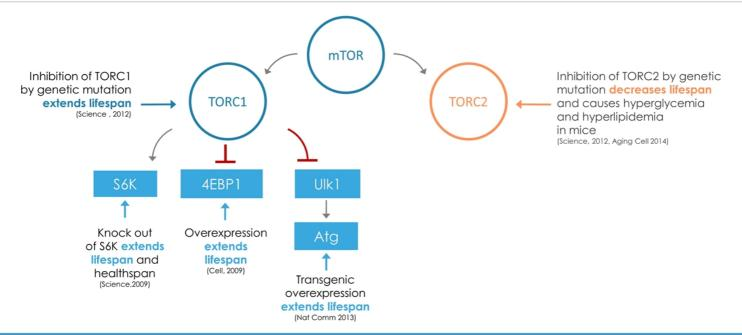
resTORbio highlights

- Developing first in class and most advanced selective TORC1 program
 - TORC1 inhibition improves immune, cardiac and neurologic function in aging preclinical species
 - Proprietary TORC1 inhibitor, RTB101, in clinical development
- Positive topline results in Phase 2b study of RTRB101 to improve immune function and decrease the
 incidence of respiratory tract infections (RTIs) in high risk elderly patients
 - Successfully identified dose (RTB101 10 mg once daily) and high-responding patient populations to move forward into pivotal trials
 - RTB101 10 mg also significantly decreased the incidence of RTIs in a prior Phase 2a
 - All doses of RTB101 observed to be well-tolerated
 - Potential to treat high unmet need; RTIs are the 4th leading cause for hospitalization in the 65+; 2nd in 85+ (US)
- Data-driven approach to expand into additional indications in 2018
 - Detecting signals in the Phase 2b trial for two additional aging-related diseases in 2H 2018
 - Initiate at least one Phase 2 trial in an additional indication(s) in Q4 2018/Q1 2019
- Well financed through 2020 with over \$135 million as of March 31, 2018

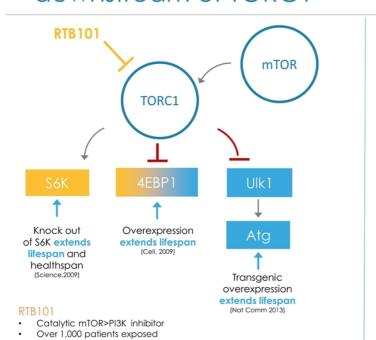
TORC1 Pathway

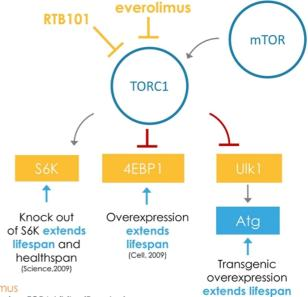


Selective and more complete inhibition of TORC1 may have therapeutic benefit for the treatment of aging-related diseases



RTB101 and RTB101+everolimus target multiple nodes downstream of TORC1





- everolimus
- Allosteric mTOR Inhibitor (Rapalog)
- Approved for oncology and organ transplant indications

res**TOR**bio

(Nat Comm 2013)

Results of Phase 2a trial

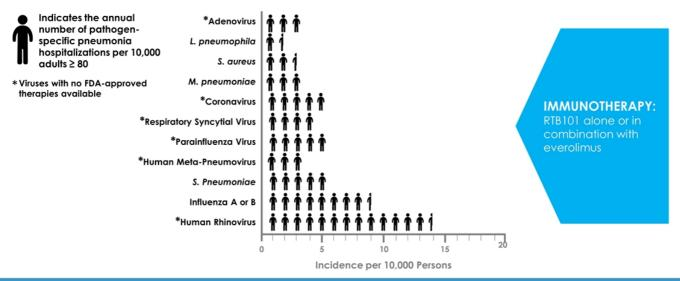
 264 mostly healthy elderly people randomized to the following TORC1 inhibitor treatment arms:



- Everolimus 0.1 mg +RTB101 10 mg
- RTB101 10 mg
- Everolimus 0.5 mg
- Everolimus 0.1 mg
- Placebo
- Both RTB101 10 mg once daily and RTB101 10 mg + everolimus 0.1 mg once daily significantly reduced the incidence of all infections as well as respiratory tract infections (RTIs)
 - · Reduction in RTIs;
 - RTB101 10 mg: 42% reduction (p=0.006)
 - RTB101 10 mg + everolimus 0.1 mg : 36% reduction (p=0.01)
- Both RTB101 10 mg and RTB101 10 mg +everolimus 0.1 mg upregulated antiviral gene expression in whole blood

RTB101 offers new approach to harnessing the immune system to target multiple pathogens

The majority of pathogens detected in elderly subjects hospitalized for pneumonia are viruses for which **NO APPROVED THERAPIES** are currently available



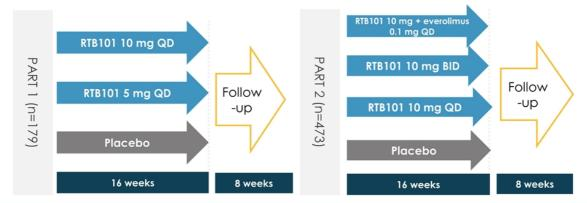
RTB101 Phase 2b Topline Data

Goal of Phase 2b dose-finding study: To determine dose and patient population for pivotal trials

- The study successfully identified dose and patient population for pivotal trials:
 - Dose: RTB101 10 mg once daily:
 - Led to a statistically significant and clinically meaningful 30.6% reduction in the percentage of patients with one or more laboratory-confirmed RTIs (p=0.026)
 - RTB101 10 mg once daily decreased the incidence of RTIs in prior Phase 2a by 42% (p=0.006)
 - Pre-specified analyses identified high responding patient population:
 - 65 and older with asthma: 68.4% reduction in laboratory-confirmed RTIs (p=0.0002)
 - 85 and older: 66.7% decrease in laboratory-confirmed RTIs (p=0.007)
 - 65 and older non-smokers: 43.9% decrease in laboratory-confirmed RTIs (p=0.001)
- All doses, including RTB101 10 mg once daily, were well-tolerated
- Plan to meet with regulatory authorities to discuss design of pivotal trials and initiate pivotal trials in 2019

Phase 2b design

- Primary Endpoint: Reduction in the percentage of patients with laboratory-confirmed RTIs through week 16
- Population: Elderly subjects at increased risk of RTI-associated morbidity and mortality including:
 - ≥ 85 years of age
 - 65-84 years of age with one or more of the following comorbidities including:
 - Asthma
 - Chronic obstructive pulmonary disease (COPD)
 - Type 2 diabetes mellitus (T2DM)
 - Current smoker



QD, once daily; BID, twice daily

Demographics

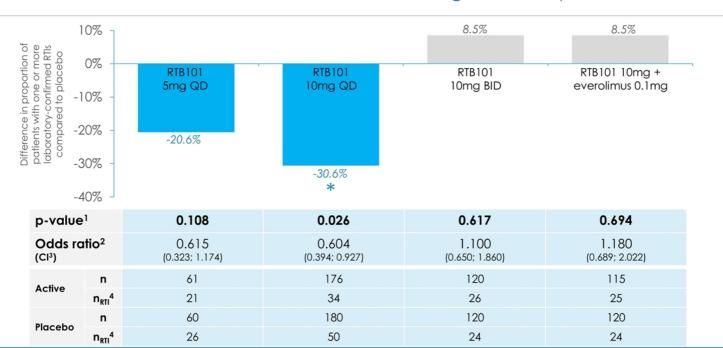
			—— Ро	art 1 ——				Part 2 -		
Parameter	Statistics	RTB101 5mg (N=61)	RTB101 10mg QD ¹ (N=58)	Placebo (N=60)	Total (N=179)	RTB101 10mg QD (N=118)	RTB101 10mg BID ² (N=120)	RTB101 + everolimus (N=115)	Placebo (N=120)	Total (N=473)
Age at	n	61	58	60	179	118	120	115	120	473
Randomization (Year)	Mean (SD)	74.0 (8.2)	76.5 (7.9)	74.4 (7.3)	74.9 (7.9)	73.1 (6.9)	73.0 (6.9)	73.9 (7.0)	73.2 (7.2)	73.3 (7.0)
6 (07)	Male	33 (54.1)	31 (53.4)	36 (60.0)	100 (55.9)	52 (44.1)	62 (51.7)	58 (50.4)	53 (44.2)	225 (47.6)
Sex, n (%)	Female	28 (45.9)	27 (46.6)	24 (40.0)	79 (44.1)	66 (55.9)	58 (48.3)	57 (49.6)	67 (55.8)	248 (52.4)
	White	56 (91.8)	54 (93.1)	57 (95.0)	167 (93.3)	114 (96.6)	110 (91.7)	106 (92.2)	109 (90.8)	439 (92.8)
	Black or African American	0	0	0	0	4 (3.4)	9 (7.5)	5 (4.3)	10 (8.3)	28 (5.9)
	Asian	2 (3.3)	2 (3.4)	0	4 (2.2)	0	0	0	0	0
Race, n (%)	American Indian or Alaska Native	0	0	0	0	0	1 (0.8)	1 (0.9)	0	2 (0.4)
	Native Hawaiian, Maori or Other Pacific Islander	0	0	0	0	0	0	0	0	0
	Other	3 (4.9)	2 (3.4)	3 (5.0)	8 (4.5)	0	0	3 (2.6)	1 (0.8)	4 (0.8)
	Not reported	0	0	0	0	0	0	0	0	0
	Not Hispanic or Latino	61 (100.0)	58 (100.0)	60 (100.0)	179 (100.0)	108 (91.5)	114 (95.0)	101 (87.8)	108 (90.0)	431 (91.1)
Ethnicity, n(%)	Hispanic or Latino	0	0	0	0	10 (8.5)	6 (5.0)	14 (12.2)	12 (10.0)	42 (8.9)
	Not reported	0	0	0	0	0	0	0	0	0

¹ QD, once daily. ² BID, twice daily

res**TOR**bio

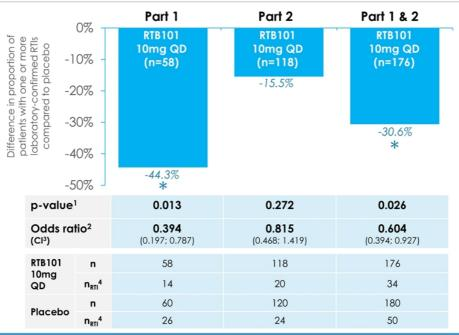
14

A significant reduction in the percentage of patients with laboratory-confirmed RTIs was observed in the RTB101 10 mg once daily cohort



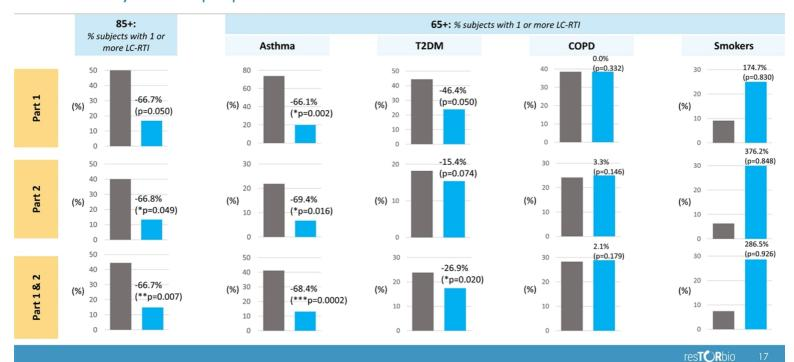
One-sided p-value; ²Odds ratio represents the odds of experiencing one or more laboratory confirmed RTIs in the active treatment group versus the placebo aroup; ³90% confidence interval; *p<0.05, considered to be statistically significant; ⁴No. of patients in cohort with one or more laboratory-confirmed RTIs

RTB101 10mg once daily, all parts

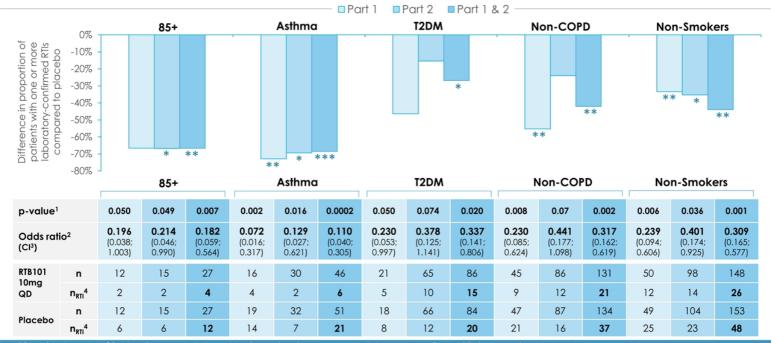


One-sided p-value; 20dds ratio represents the odds of experiencing one or more laboratory confirmed RTIs in the active treatment group versus the placebo group; 390% confidence interval; *p<0.05, considered to be statistically significant; 4No. of patients in cohort with one or more laboratory-confirmed RTIs

RTB101 10mg once daily monotherapy showed unprecedented efficacy in subpopulations 85+ and 65+ with asthma



RTB101 10mg once daily, all subgroups, all parts

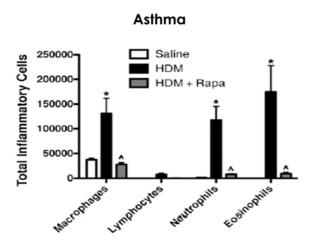


One-sided p-value; ²Odds ratio represents the odds of experiencing one or more laboratory confirmed RTIs in the active treatment group versus the blacebo group; ³90% confidence interval; *p<0.05, **p<0.01, ***p<0.001; *No. of patients in cohort with one or more laboratory-confirmed RTIs

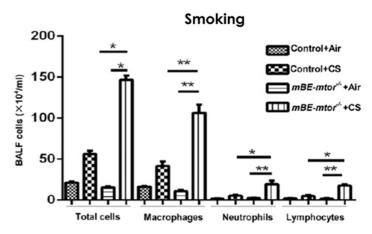
res**TOR**bio

18

Preclinical data: mTOR inhibition decreased airway inflammation in asthma and increased airway inflammation due to smoking

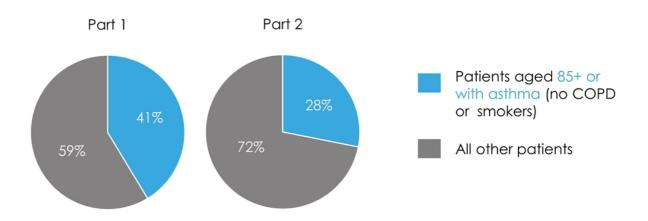


mTOR inhibition with rapamycin (Rapa) significantly **decreased** airway inflammation in a preclinical asthma model in which mice were exposed to intranasal house dust mites (HDM)¹



Disruption of mTOR selectively in bronchial epithelial cells (mBE-mtor/-) significantly **increased** cigarette smoke (CS)-induced lung inflammation in a COPD model in which mice were exposed to cigarette smoke for 6 months²

Greater proportion of high responders in Part 1



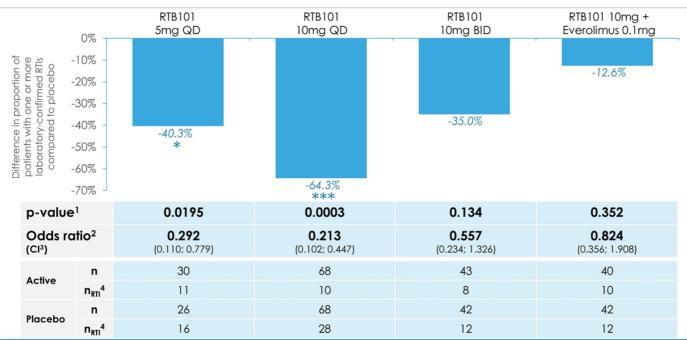
Greater proportion of high responder group in Part 1 may account in part for the larger reduction in RTIs in Part 1 compared to Part 2

A significant reduction in the percentage of patients with laboratory-confirmed RTIs was observed in all monotherapy doses [non-smokers]



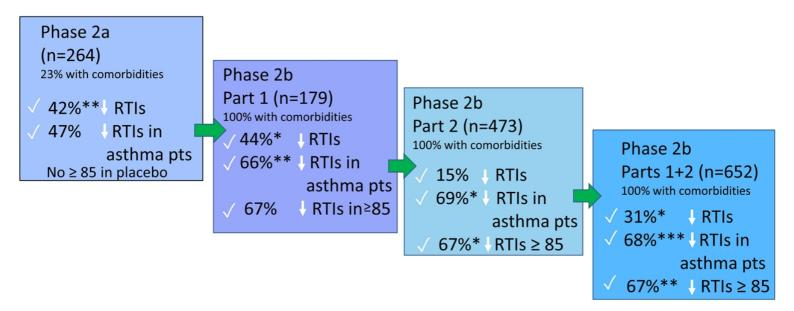
One-sided p-value; 20dds ratio represents the odds of experiencing one or more laboratory confirmed RTIs in the active treatment group versus the placebo group; 390% confidence interval; *p<0.05.**p<0.01; *No. of patients in cohort with one or more laboratory-confirmed RTIs

65+ with Asthma or 85+ Years of Age (Non-Smokers)



One-sided p-value; 20dds ratio represents the odds of experiencing one or more laboratory confirmed RTIs in the active treatment group versus the placebo group; 390% confidence interval; *p<0.05, **p<0.01, ***p<0.001; 4No. of patients in cohort with one or more laboratory-confirmed RTIs

Consistent efficacy of RTB101 10 mg once daily observed in Phase 2 clinical trials



RTB101 was well-tolerated in high-risk elderly patients

- Adverse events (AEs) were balanced between the RTB101 10 mg once daily and placebo cohorts
- 1 unrelated death occurred in the RTB101 10 mg once daily cohort (patient was hit by car while riding a bicycle), 1 unrelated death occurred in the placebo cohort (unknown cause)
- 4.5% of subjects in the RTB101 10 mg once daily cohort and 7.2% of subjects in the placebo cohort had a serious adverse event, none of which were considered related to study drug
- 4.5% of subjects in the RTB101 10 mg once daily cohort and 6.1% of subjects in the placebo cohort discontinued study drug due to an AE
- All AEs were mild or moderate in severity except for 11 severe AEs in RTB101 10 mg once daily cohort and 22 severe AEs in the placebo cohort

Summary of 16-week analysis of Phase 2b

- Study successfully defined the dose and patient populations to include in our pivotal trials:
 - RTB101 10 mg once daily
 - Consistent efficacy seen in two phase 2 trials enrolling more than 900 elderly people
 - 65 years or older with asthma, or 85 years and older, non-smokers
- All doses including RTB101 10 mg once daily were well-tolerated in high-risk elderly patients enrolled in the Phase 2b study
- Plan to meet with regulatory authorities to discuss design of pivotal trials and initiate pivotal trials in 2019

Medical Need & Market Opportunity

RTIs represent a significant healthcare burden

- RTIs are the 4th most common cause for hospitalization in 65+1 (2nd in 85+1)
- RTIs are the 7^{th} leading cause of death in $65+^2$ (5^{th} in $85+^2$)
- RTIs are the leading cause of asthma exacerbations³
- The majority of RTIs are caused by viruses for which there are no approved therapies⁴
- Decreasing the incidence of RTIs in the elderly may significantly decrease health care costs



Estimated 75 million elderly people at increased risk of RTI-related morbidity and mortality in the U.S., major European countries and Japan

	US	EU5	JP
Elderly people (65-74 years old): With comorbidities (COPD, asthma, T2DM, CHF)	11M	13M	7M
Elderly people (75-84 years old): With comorbidities (COPD, asthma, T2DM, CHF)	7M	11M	6M
Elderly people (85+ years old):	6M	9M	5M
# Elderly People (2016)	24M	33M	18M
Average Annual Growth Rate	3%	2%	1%

^{*}To be updated once we further refine our pivotal trial population

Survey of 100 physicians to determine potential usage in the target patient populations

Physician survey*: Expected use in target populations

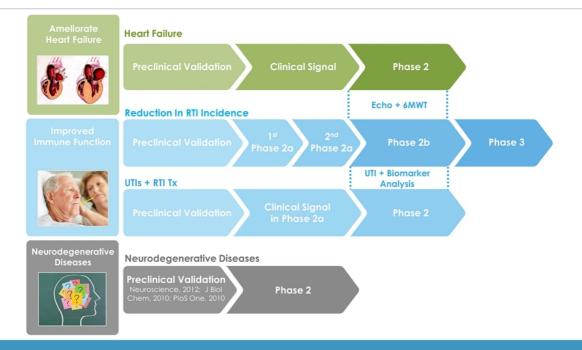
% Reduction	Estimated $\%$ prescribed in patients (patient-weighted means)				
in RTI	≥85	65-84 with asthma	65-84 with comorbidities		
25%	33%	36%	36%		
33%	41%	44%	47%		
40%	46%	48%	51%		

*Respondent background (n=100):

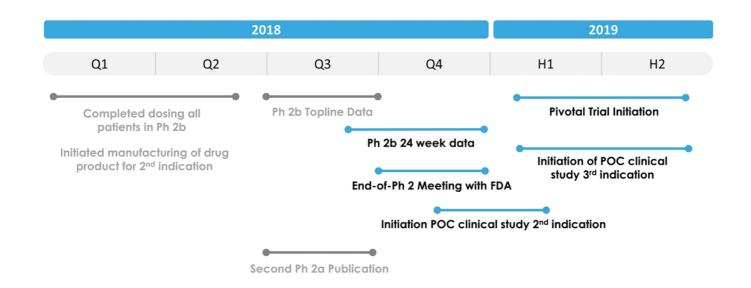
Medical Specialty	
Geriatrics	25
Primary Care	50
Pulmonologist	25

Practice characteristics				
Years practicing medicine	Avg 19 (median 19.5, range 6-33)			
# pts ≥ 65 seen/month	Avg 250 (median 220, range 80-600)			
% services billed to Medicare	Avg 63% (median 65%, range 30-100%)			

TORC1 inhibition may ameliorate multiple aging related disease



Near term planned clinical milestones and path forward



POC = proof of concept resTORbi0

resTORbio Highlights

- Developing first in class and most advanced selective TORC1 program
 - TORC1 inhibition improves immune, cardiac and neurologic function in aging preclinical species
 - Proprietary TORC1 inhibitor, RTB101, in clinical development
- Positive topline results in Phase 2b study of RTRB101 to decrease the incidence of respiratory tract infections (RTIs) in high risk elderly patients
 - Successfully identified dose (RTB101 10 mg once daily) and high-responding patient populations to move forward into pivotal trials
 - All doses of RTB101 observed to be well-tolerated
 - Potential to treat high unmet need; RTIs are the 4th leading cause for hospitalization in the 65+; 2nd in 85+ (US)
- Data-driven approach to expand into additional indications in 2018
 - Detecting signals in the Phase 2b trial for two additional aging-related diseases in 2H 2018
 - Initiate at least one Phase 2 trial in an additional indication(s) in Q4 2018/Q1 2019
- Well financed through 2020 with over \$135 million as of March 31, 2018

