#### UNITED STATES SECURITIES AND EXCHANGE COMMISSION

WASHINGTON, D.C. 20549

#### FORM 8-K

CURRENT REPORT
Pursuant to Section 13 or 15(d)
of the Securities Exchange Act of 1934

Date of Report (Date of earliest event reported): December 3, 2019

### resTORbio, Inc.

(Exact name of Registrant as Specified in Its Charter)

Delaware001-3835981-3305277(State or Other Jurisdiction of Incorporation)(Commission (IRS Employer Identification No.)

 $\begin{array}{cc} 500 \ Boylston \ Street, \ 13th \ Floor \\ Boston, \ MA & 02116 \\ (Address \ of \ principal \ executive \ offices) & (Zip \ Code) \end{array}$ 

Registrant's telephone number, including area code: (857) 315-5528

Not Applicable (Former Name or Former Address, if Changed Since Last Report)							
	the appropriate box below if the Form 8-K filing is into ing provisions:	ended to simultaneously satisfy the filing	obligation of the registrant under any of the				
) V	Written communications pursuant to Rule 425 under the Securities Act (17 CFR 230.425)						
] S	Soliciting material pursuant to Rule 14a-12 under the Exchange Act (17 CFR 240.14a-12)						
] P	Pre-commencement communications pursuant to Rule 14d-2(b) under the Exchange Act (17 CFR 240.14d-2(b))						
] P	Pre-commencement communications pursuant to Rule 13e-4(c) under the Exchange Act (17 CFR 240.13e-4(c))						
ecurit	ies registered pursuant to Section 12(b) of the Act:						
	Title of each class	Trading Symbol(s)	Name of each exchange on which registered				
	mon Stook, nor value CO 0001 nor share	TODC	The Needen Clobal Salast Market				

Indicate by check mark whether the registrant is an emerging growth company as defined in Rule 405 of the Securities Act of 1933 (§ 230.405 of this chapter) or Rule 12b-2 of the Securities Exchange Act of 1934 (§ 240.12b-2 of this chapter).

Emerging growth company  $\ oxtimes$ 

If an emerging growth company, indicate by check mark if the registrant has elected not to use the extended transition period for complying with any new or revised financial accounting standards provided pursuant to Section 13(a) of the Exchange Act.  $\Box$ 

#### Item 7.01. Regulation FD Disclosure.

resTORbio, Inc. (the "Company") from time to time presents and/or distributes to the investment community at various industry and other conferences slide presentations to provide updates and summaries of its business. A copy of its current corporate slide presentation (the "Presentation") is furnished herewith as Exhibit 99.1 and incorporated herein by reference. The Company undertakes no obligation to update, supplement or amend the materials furnished herewith as Exhibit 99.1.

#### Item 9.01 Financial Statements and Exhibits.

(d) Exhibits

Exhibit Number

Description

99.1 <u>Corporate slide presentation of resTORbio, Inc., dated December 3, 2019.</u>

SIGNATURES

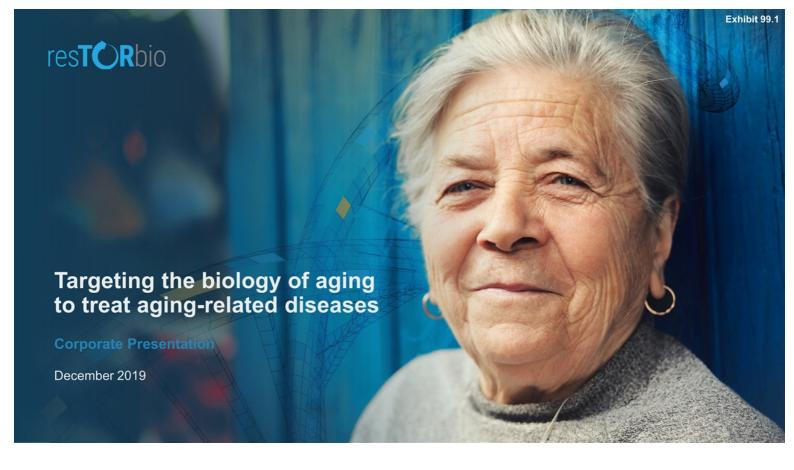
By:

Pursuant to the requirements of the Securities Exchange Act of 1934, the registrant has duly caused this report to be signed on its behalf by the undersigned hereunto duly authorized.

Date: December 3, 2019

resTOR bio, Inc.

/s/ Chen Schor Chen Schor President and Chief Executive Officer



### Forward-looking statements

This presentation has been prepared by resTORbio, Inc. ("we," "us," "our," "resTORbio," or the "Company") and is made for informational purposes only and does not constitute an offer to sell or a solicitation of an offer to buy securities. This presentation may contain "forward-looking statements" within the meaning of the Private Securities Litigation Reform Act of 1995, including, but not limited to, statements regarding the safety, efficacy and regulatory and clinical progress of our product candidates, including RTB101 alone and in combination with a rapalog, such as everolimus or sirolimus. All such forward-looking statements are based on management's current expectations of future events and are subject to a number of risks and uncertainties that could cause actual results to differ materially and adversely from those set forth in or implied by such forward-looking statements. The use of words such as, but not limited to, "may," "might," "will," "should," "expect," "plan," "anticipate," "believe," "estimate," "project," "intend," "future," "potential," or "continue," and other similar words or expressions are intended to identify forward-looking statements. Forward-looking statements are neither historical facts nor assurances of future performance. Instead, they are based on our current beliefs, expectations and assumptions regarding: the future of our business, future plans and strategies, our clinical results and other future conditions. All statements other than statements of historical facts contained in this presentation, including statements regarding future results of operations and financial position, business strategy, current and prospective product candidates, ongoing and planned clinical trials and preclinical activities, including the initiation, timing, enrollment, progress and results of our preclinical and clinical studies and our research and development programs, product approvals, research and development costs, current and prospective collaborations, the timing and likelihood of success, including our ability to advance RTB101 alone or in combination with a rapalog, such as everolimus or sirolimus into, and successfully complete, clinical studies, the timing and likelihood of success of our Phase 1b/2a clinical trial of RTB101, alone or in combination with sirolimus, in Parkinson's disease, and the timing or likelihood of regulatory filings and approvals, expectations regarding market acceptance and size, plans and objectives of management for future operations, and future results of anticipated product candidates, are forward-looking statements. New risks and uncertainties may emerge from time to time, and it is not possible to predict all risks and uncertainties. No representations or warranties (expressed or implied) are made about the accuracy of any such forward-looking statements.

These statements are also subject to a number of material risks and uncertainties that are discussed in the section entitled "Risk Factors" in resTORbio's annual report on Form 10-K for the fiscal year ended December 31, 2018, as well as discussions of potential risks, uncertainties, and other important factors in resTORbio's subsequent filings with the Securities and Exchange Commission. Any forward-looking statement speaks only as of the date on which it was made. Neither we, nor our affiliates, advisors or representatives, undertake any obligation to publicly update or revise any forward-looking statement, whether as a result of new information, future events or otherwise, except as required by law.

Certain information contained in this presentation relates to or is based on studies, publications, surveys and other data obtained from third-party sources and the Company's own internal estimates and research. While we believe these third-party sources to be reliable as of the date of this presentation, we have not independently verified, and we make no representation as to the adequacy, fairness, accuracy or completeness of any information obtained from third-party sources. In addition, all of the market data included in this presentation involves a number of assumptions and limitations, and there can be no guarantee as to the accuracy or reliability of such assumptions. Finally, while we believe our own internal research is reliable, such research has not been verified by any independent source.



## resTORbio highlights

Extensive preclinical data demonstrate that TORC1 inhibition may ameliorate multiple aging related diseases, including neurodegenerative diseases

#### TORC1 inhibition may be a promising approach for the treatment of Parkinson's disease (PD)

- Induces lysosomal biogenesis and autophagy, clears alpha-synuclein aggregates and improves mitochondrial function in preclinical models
- Ameliorates levodopa-induced dyskinesia in preclinical models
- Lead candidate, RTB101, is an oral, selective and potent TORC1 inhibitor that has been observed in preclinical models to cross the blood brain barrier

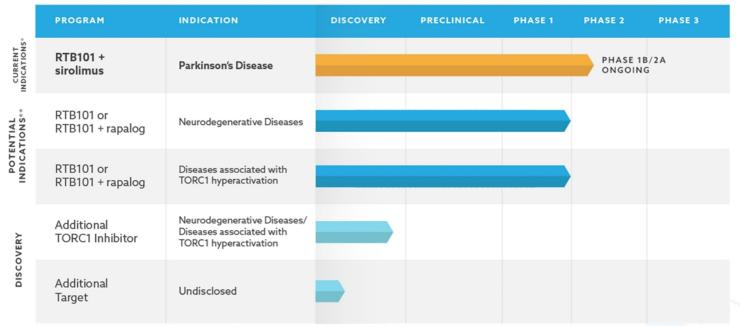
#### Ongoing Phase 1b/2a clinical trial of RTB101 +/- sirolimus for PD

- · Safety, tolerability and cerebrospinal fluid (CSF) exposure data are expected by mid-2020 in PD patients
- RTB101 may offer the first opportunity to slow disease progression by inducing autophagy in the brain of PD patients as well as potentially
  ameliorate levodopa-induced dyskinesia

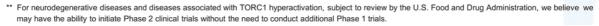
Cash, cash equivalents and marketable securities of \$117.3 million as of September 30, 2019



## **Pipeline**

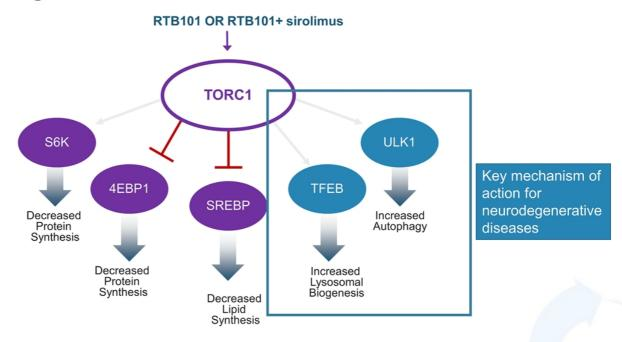








# TORC1 substrates include TFEB & ULK1, regulators of autophagy and lysosomal biogenesis





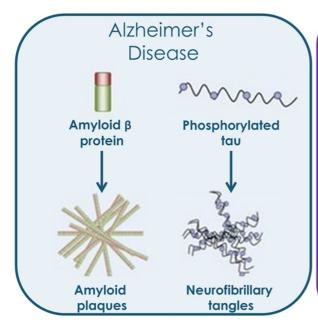
Nyfeler et al. Molecular and Cellular Biology, 2011; Nyfeler et al. PLoS ONE, 2012; Eid et al. PNAS, 2017; Roczniak-Ferguson et al. Sci Signal, 2012

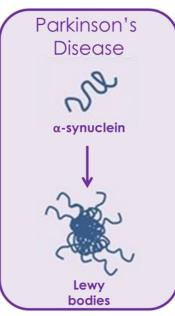


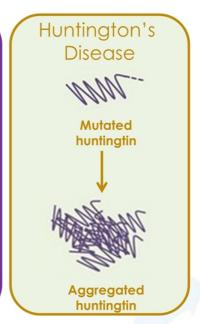
## **Neurodegenerative Diseases**

Parkinson's Disease

## Protein aggregation is a common pathogenic mechanism in agingrelated neurodegenerative diseases



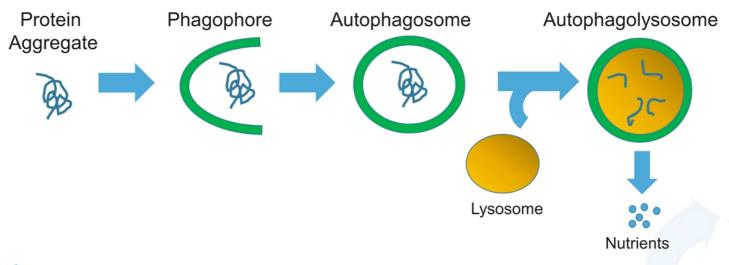






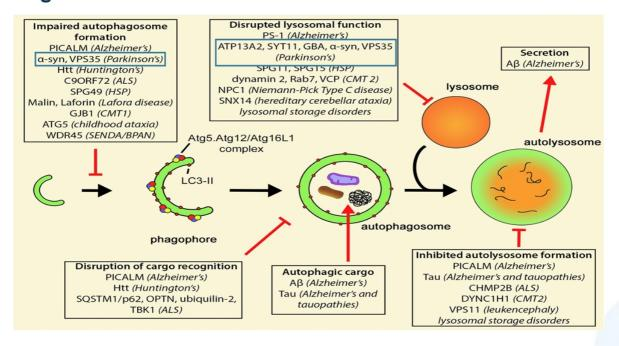
# Defective autophagy may contribute to the accumulation of aggregated proteins in neurodegenerative diseases

Autophagy is a mechanism by which aggregated misfolded proteins and dysfunctional organelles are broken down and recycled into nutrients in cells



restorio Menzies et al. Neuron, 2017

## Mutations in autophagy-related proteins are found in multiple neurodegenerative diseases

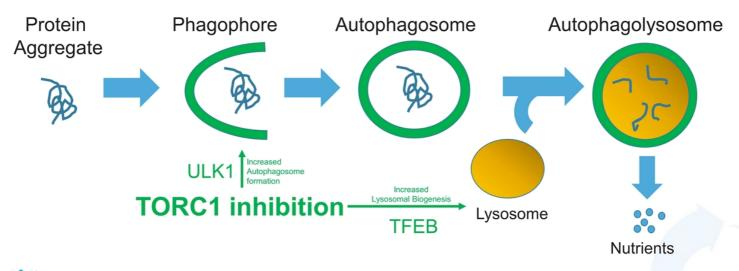




restorio Menzies et al. Neuron, 2017

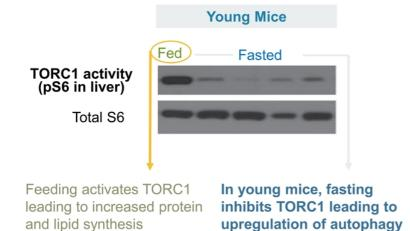
## TORC1 inhibition stimulates autophagy in preclinical models and therefore may have benefit in Parkinson's disease


Autophagy is a mechanism by which aggregated proteins and dysfunctional organelles are broken down and recycled into nutrients in cells



restorio Menzies et al. Neuron, 2017; Roczniak-Ferguson et al. Sci Signal, 2012; Nyfeler et al. Molecular and Cellular Biology, 2011

# TORC1 may become dysregulated during aging and contribute to a decline in autophagy





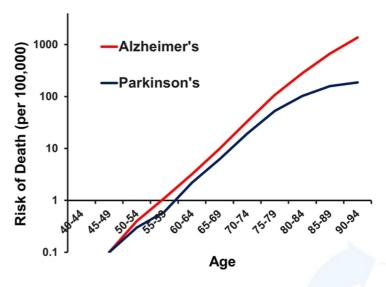
In old mice, TORC1 activity remained aberrantly elevated during fasting, **preventing upregulation** of autophagy



Sengupta et al. Nature, 2010

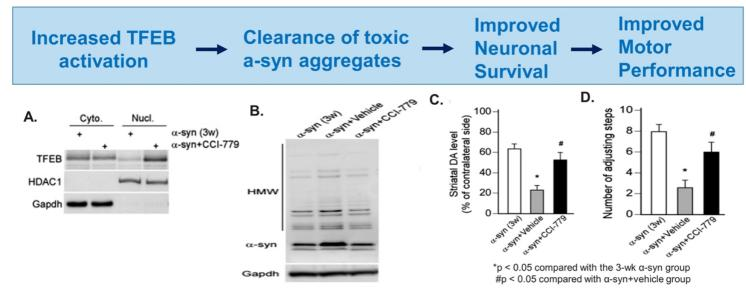
## Age is the greatest risk factor for neurodegenerative disease





restorbio http://www.spring.org.uk/

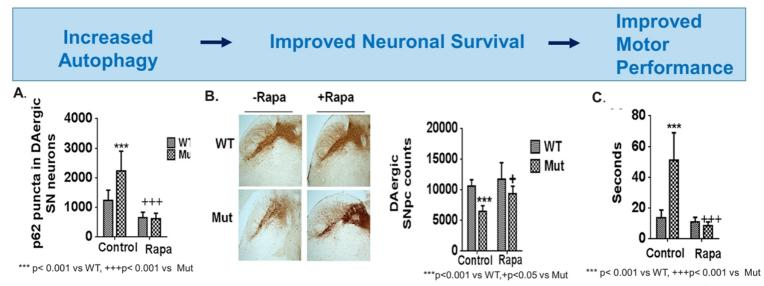
### Intermittent TORC1 inhibition is disease-modifying in a PD rat model



In an adeno-associated virus rat PD model that overexpresses a-syn in the substantia nigra, the TORC1 inhibitor CCI-779 started 3 weeks after adenoviral delivery (3w) and given every other day for 5 weeks was shown (A) to correct impaired TFEB function (as reflected by increased TFEB nuclear translocation), (B) decreased striatal a-syn levels (both monomeric and high molecular weight (HMW) aggregates), (C) increased dopaminergic neuron survival and (D) improved motor function.

resTORbio Decressac et al. PNAS, 2013

### TORC1 inhibition is disease modifying in a mouse model of PD

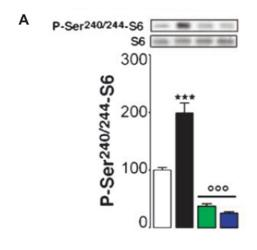


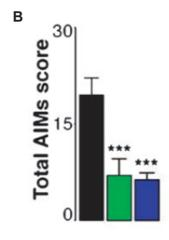
In the mutant parkin Q311X mouse model of PD, the TORC1 inhibitor rapamycin (A) increased autophagy in dopaminergic neurons (as evidenced by decreased p62 levels), (B) increased the number of dopaminergic neurons (as assessed by tyrosine hydroxylase staining) in the substantia nigra, and (C) improved motor coordination as assessed by time to turn downward during a pole test.

res**TOR**bio

Siddiqui et al. J. Neurosci. 2015

## TORC1 inhibition also ameliorates levodopa-induced dyskinesia in preclinical PD models





**A**: Administration of levodopa in a mouse model of PD (unilateral 6-OHDA lesion) activated TORC1 selectively in medium spiny neurons and led to the development of dyskinesia.

B: Rapamycin inhibited TORC1 activation and ameliorates dyskinesia, as assessed by an abnormal involuntary movement score (AlMs), determined by an observer blind to treatment assignment. Rap2 = rapamycin 2 mg/kg and Rap5= rapamycin 5 mg/kg. OOO,\*\*\*\* P<0.001 versus untreated control.





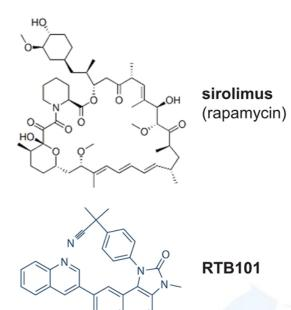
## TORC1 inhibitors under evaluation in a Phase 1b/2a trial in Parkinson's disease

### sirolimus (rapamycin):

- · Allosteric inhibitor of TORC1
- Partial TORC1 inhibitor that does not consistently induce autophagy or activate TFEB in all cell types
- · Approved for use in humans

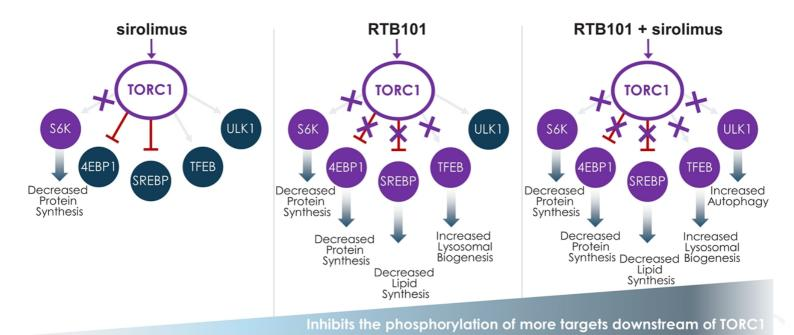
#### RTB101:

- ATP competitive catalytic site inhibitor of mTOR protein kinase
- Inhibits phosphorylation of more targets downstream of TORC1 than sirolimus-like drugs and consistently induces autophagy in all cell types tested
- · Crosses the blood brain barrier in animal models
- Tested in >1,000 humans
- Human maximum tolerated dose: 1,200 mg/day



res**TOR**bio

## Potential spectrum of TORC1 inhibition with RTB101 and sirolimus



res**TOR**bio

Nyfeler et al. Molecular and Cellular Biology, 2011; Nyfeler et al. PLoS ONE, 2012; Eid et al. PNAS, 2017; Roczniak-Ferguson et al. Sci Signal, 2012

## RTB101 and sirolimus synergize to induce autophagy in neuronal cells

	Total	Free (5%)		>80% Maximal Induction of Autophagy								
	87.50	4.38	130.58	114.37	156.80	170.61	173.28	181.56	196.15	174.61	158.67	216.07
	43.75	2.19	91.48	71.47	123.06	118.25	166.88	154.73	189.63	194.12	190.70	214.89
	21.88	1.09	31.89	25.16	81.50	100.98	125.12	137.82	212.58	197.37	166.87	218.33
(mM)	10.94	0.55	0.02	4.25	29.25	41.45	88.97	138.95	155.32	184.65	146.93	179.15
	5.47	0.27	-12.14	-14.12	-1.11	8.36	44.22	81.09	103.23	143.72	120.56	123.57
RTB101	2.73	0.14	-12.10	-6.71	-0.19	-1.19	25.53	43.99	75.14	96.76	73.48	100.10
R	1.37	0.07	-7.40	-17.37	0.03	0.09	13.03	29.69	41.98	54.65	60.23	68.35
	0.68	0.03	-23.25	-25.36	3.41	-2.42	5.87	16.31	26.84	52.55	33.51	31.80
	0.34	0.02	-16.81	-28.70	-7.67	-5.83	5.18	14.95	9.42	33.10	21.35	43.68
	0	0	-11.63	-20.72	-6.80	-6.46	-1.54	9.74	2.82	13.34	10.25	-4.02
	Fre	e (2.5%)	0	0.000053	0.000214	0.000854	0.003418	0.013672	0.054688	0.218750	0.875000	3.5
		Total	0	0.002136	0.008545	0.034180	0.136719	0.546875	2.187500	8.75	35.00	140.00
			sirolimus (nM)									



restorbio SK-N-SH neuroblastoma cell line assay

## resTORbio Phase 1b/2a Parkinson's disease trial

	Randomized, Placebo-Controlled Phase 1b/2a Study (4-week dosing)			
Design	<ul> <li>Mild-moderate PD patients (mH&amp;Y I-III)</li> </ul>			
	<ul> <li>On standard of care PD drugs</li> </ul>			
	<ul> <li>Once weekly dosing</li> </ul>			
Study Size	N=45 (2:1 randomization)			
	Primary endpoint: • Safety and tolerability			
	Secondary endpoint:			
<b>Key Endpoints</b>	<ul> <li>Exposure in blood, plasma and CSF</li> </ul>			
	Exploratory endpoints:			
	<ul> <li>Biomarkers in plasma and CSF</li> </ul>			
	<ul> <li>Clinical assessments, wearables</li> </ul>			

Cohort	RTB 101 dose (mg)	sirolimus dose (mg)		
1	300	0		
2	0	2		
3	300	2		
4	300	4		
5	300	6		

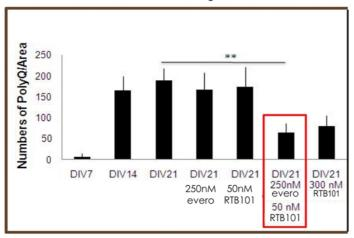


- Study initiated in 1Q19
- Data expected by mid-2020

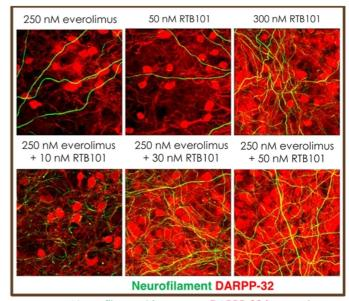
res**TOR**bio

# The combination of RTB101 and a rapalog may have potential benefit in other neurodegenerative diseases including Huntington's disease

Aggregated mHtt protein levels in cultured corticostriatal slices from R6/2 Huntington's disease mouse.



Drug concentrations in the figures are total concentrations



Neurofilament is a marker of axons

DARPP-32 is a marker of cell soma



Source: Novartis Data on file

### Parkinson's Disease

#### **Prevalence**

- Second most common neurodegenerative disease
- Affects 1% of population over 55 years of age

#### **Pathology**

 Characterized by loss of >50% of the neurons that produce the neurotransmitter dopamine in a specific area of the brain (substantia nigra)

#### **Clinical manifestations**

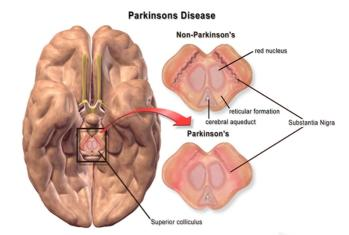
- · Four cardinal motor symptoms:
- Resting tremor
- Bradykinesia (slowed movement)
- Muscle rigidity
- Postoral instability

## Current therapies treat symptoms of PD but do not alter disease progression

 Levodopa is used to treat PD; however, its effect tends to wear off over time and can lead to levodopa-induced dyskinesia



Image from Wikiwand



## resTORbio highlights

Extensive preclinical data demonstrate that TORC1 inhibition may ameliorate multiple aging related diseases, including neurodegenerative diseases

#### TORC1 inhibition may be a promising approach for the treatment of Parkinson's disease (PD)

- Induces lysosomal biogenesis and autophagy, clears alpha-synuclein aggregates and improves mitochondrial function in preclinical models
- · Ameliorates levodopa-induced dyskinesia in preclinical models
- Lead candidate, RTB101, is an oral, selective and potent TORC1 inhibitor that has been observed in preclinical models to cross the blood brain barrier

#### Ongoing Phase 1b/2a clinical trial of RTB101 +/- sirolimus for PD

- · Safety, tolerability and cerebrospinal fluid (CSF) exposure data are expected by mid-2020 in PD patients
- RTB101 may offer the first opportunity to slow disease progression by inducing autophagy in the brain of PD patients as well as potentially
  ameliorate levodopa-induced dyskinesia

Cash, cash equivalents and marketable securities of \$117.3 million as of September 30, 2019



